

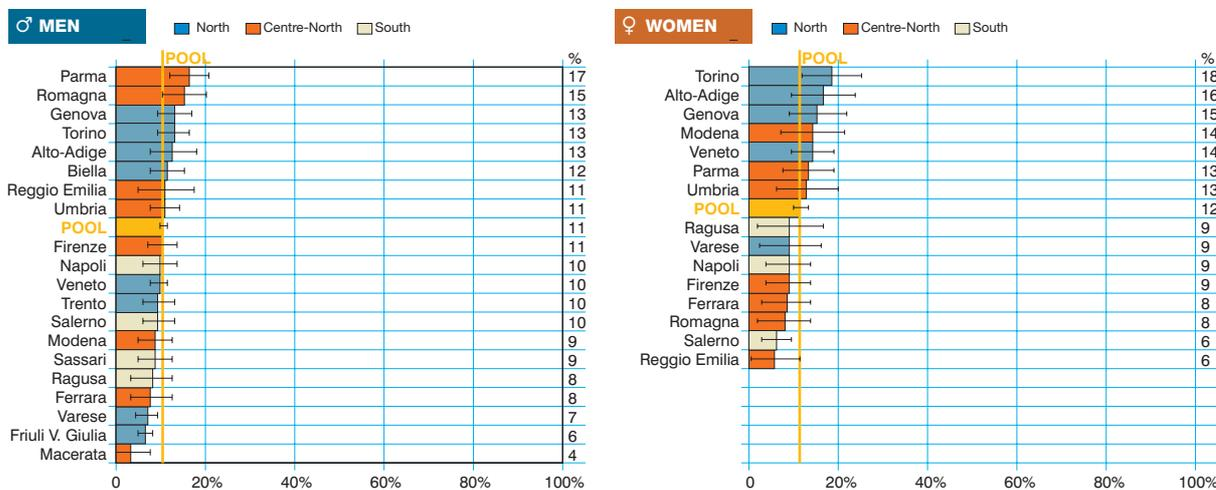
Liver cancer  
(ICD-10 = C22)

Tumore del fegato

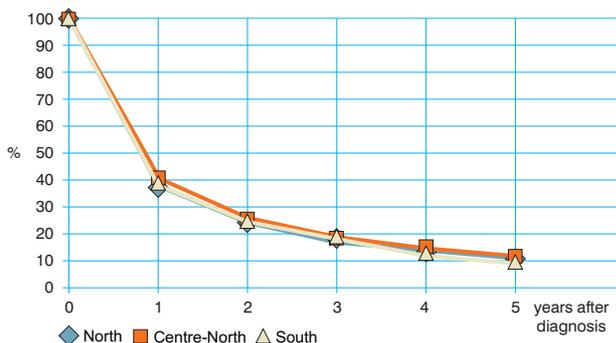
Observed and relative survival (%) by sex and age. Data from the Pool of Italian Cancer Registries follow-up 31.12.2003

	15-44		45-54		55-64		65-74		75+		ALL	
	obs	rel	obs	rel	obs	rel	obs	rel	obs	rel	obs	rel
<b>♂ MEN (n)</b>	<b>(142)</b>		<b>(615)</b>		<b>(1 956)</b>		<b>(3 359)</b>		<b>(2 129)</b>		<b>(8 201)</b>	
1 year	49	49	47	47	44	44	40	41	28	30	38	40
3 years	29	29	25	25	20	21	17	19	10	13	17	19
<b>5 years</b>	<b>23</b>	<b>23</b>	<b>17</b>	<b>17</b>	<b>11</b>	<b>11</b>	<b>9</b>	<b>11</b>	<b>4</b>	<b>6</b>	<b>9</b>	<b>11</b>
95% CI	(16-30)	(16-30)	(14-20)	(14-20)	(9-12)	(10-13)	(8-10)	(9-12)	(3-4)	(4-7)	(8-9)	(10-11)
<b>♀ WOMEN (n)</b>	<b>(41)</b>		<b>(138)</b>		<b>(456)</b>		<b>(1 370)</b>		<b>(1 762)</b>		<b>(3 767)</b>	
1 year	49	49	49	49	44	44	42	43	23	25	34	35
3 years	29	29	27	28	20	20	19	20	7	8	14	16
<b>5 years</b>	<b>27</b>	<b>27</b>	<b>17</b>	<b>17</b>	<b>13</b>	<b>14</b>	<b>11</b>	<b>12</b>	<b>3</b>	<b>5</b>	<b>8</b>	<b>10</b>
95% CI	(13-40)	(13-40)	(11-23)	(11-24)	(10-17)	(10-17)	(9-13)	(10-14)	(3-4)	(4-6)	(7-9)	(9-11)
<b>ALL (n)</b>	<b>(183)</b>		<b>(753)</b>		<b>(2 412)</b>		<b>(4 729)</b>		<b>(3 891)</b>		<b>(11 968)</b>	
1 year	49	49	47	48	44	35	41	42	26	28	37	38
3 years	29	29	26	26	20	21	18	19	9	11	16	18
<b>5 years</b>	<b>24</b>	<b>24</b>	<b>17</b>	<b>17</b>	<b>11</b>	<b>12</b>	<b>10</b>	<b>11</b>	<b>3</b>	<b>5</b>	<b>9</b>	<b>10</b>
95% CI	(18-30)	(18-31)	(14-20)	(14-20)	(10-12)	(10-13)	(9-10)	(10-12)	(3-4)	(4-6)	(8-9)	(10-11)

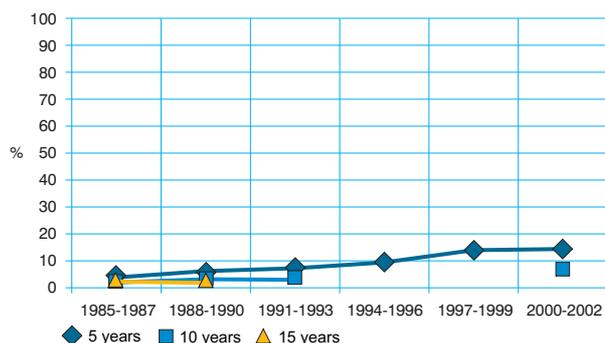
Five-year age-standardised relative survival



Relative survival by Italian Areas



Trend of relative survival Pool of some Italian Registries



→ Ulteriori dati sono disponibili presso: [www.registri-tumori.it](http://www.registri-tumori.it)